





Adverse Childhood Experiences (ACEs) and Diabetes | A brief review

Karen Hughes, Kat Ford and Mark A Bellis

Introduction

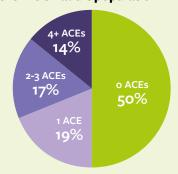
Children who suffer adverse childhood experiences (ACEs; see Box 1) are at increased risk of adopting health-harming behaviours and developing mental and physical illness across the life course.¹ The more ACEs children suffer, the greater their risks of developing poor health.²-⁴ Diabetes is one of many health conditions that have been associated with ACEs. A review found that adults who had suffered four or more ACE types had a 52% greater risk of having diabetes than those who reported no ACEs.¹ However, most studies included in the review had not distinguished between diabetes types. The two main types of diabetes – type 1 and type 2 – share common characteristics yet are separate conditions with different development patterns (see Box 2). This document presents findings from a brief review undertaken to identify specific relationships between ACEs and type 1 and type 2 diabetes.

Box 1: What are ACEs?

ACEs are stressful events in childhood such as suffering abuse, neglect or living in a household affected by domestic violence or substance misuse. These kinds of experiences can be traumatic to children and can have harmful impacts on their neurological, physiological and social development; particularly if they are chronic and children do not have access to supportive relationships and other resilience resources.⁴

Half of adults in Wales report having suffered at least one ACE whilst growing up and 14% report having suffered four or more ACEs.^{4,a}

Figure 1: Prevalence of ACEs^a in the Welsh adult population



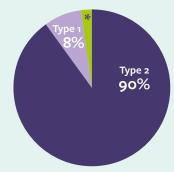
Box 2: What is diabetes?

Diabetes is a metabolic condition in which a person's blood glucose (sugar) level is too high due to their body being unable to produce or process insulin, the hormone which enables cells to absorb glucose from the bloodstream to use for energy. There are two main types of diabetes:

Type 1 diabetes is an autoimmune disease in which the body's immune system attacks and destroys the cells that produce insulin. It is usually diagnosed in childhood and its causes are still largely unknown, with both genetics and environmental factors playing a role.

Type 2 diabetes is a condition in which the body becomes resistant to insulin or does not produce enough of it. Type 2 diabetes is usually diagnosed in adulthood and is often related to lifestyle factors such as being overweight or physically inactive.

Figure 2: Distribution of diabetes types in the UK



*Other forms of diabetes 2%; see www.diabetes.co.uk

Almost 200,000 people in Wales are known to have diabetes and numbers are rising year on year. **Around 90% of adults with diabetes have type 2 diabetes.**⁵

Methods

We conducted a rapid search in MEDLINE combining the keyword diabetes with terms including adverse childhood experiences, childhood adversity, childhood trauma and child maltreatment. We retrieved 247 references and accessed the full text of 132 relevant articles. Of these, 34 studies reported data on the risks of diabetes associated with ACEs. Searches were supplemented by screening the reference lists of relevant articles and conducting targeted searches to identify further studies on type 1 diabetes and childhood stressors, due to a lack of identified research using the ACE framework.

Results

Number of ACEs and risk of diabetes

We identified 24 studies exploring relationships between the number of ACEs adults had suffered and diabetes. Of these, five had measured type 2 diabetes, two adult-onset diabetes, one diabetes medication reimbursements and the remainder had measured any diabetes without specifying type.

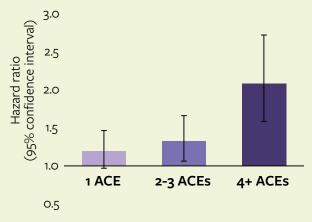
Type 2 diabetes

Four of the five studies measuring type 2 diabetes had been conducted in the UK. They included the Welsh ACE study³ and three English ACE studies.⁶⁻⁸
All studies had used general adult population samples, asking participants if they had ever been diagnosed with type 2 diabetes.^b The Welsh ACE study found that, compared with adults with no ACEs, those with 1-3 ACEs were twice as likely to have been diagnosed with type 2 diabetes and those with 4+ ACEs were four times as likely. Conversely, a study in North West England found no association between ACE count and type 2 diabetes, while the other two studies found increased risks in those with either 2-3⁷ or 4+ ACEs.⁶

We combined data from the four UK studies and found that, compared with adults with no ACEs, those with 2-3 ACEs had a 1.3 times greater risk of type 2 diabetes and those with 4+ ACEs had a 2.1 times greater risk (Figure 3).

The remaining study had been conducted in a primary care sample in the USA. This found that risks^c of patients having been diagnosed with type 2 diabetes increased with ACE count.⁹

Figure 3: Hazard ratios for type 2 diabetes in UK ACE studies*



* Combined data from Ashton et al, 2016³; Bellis et al, 2013⁸, 2015⁶; Ford et al, 2016⁷. Total sample 15,285 aged 18-69 years. Analysis controlled for study, gender, ethnicity and residential deprivation quintile.

Adult-onset diabetes

A UK study using the Whitehall II cohort explored the development of diabetes in later adulthood, measured through self-reported diagnosis, use of diabetes medication or biological measures. It found that each additional ACE was associated with an 11% increase in risk of diabetes. The relationship between ACEs and diabetes was mediated by cardiometabolic dysregulations and depression.10 The other study in this category used World Mental Health Survey data from ten countries, asking participants if and when they had ever been diagnosed with diabetes or high blood sugar.11 It found an increased riskd of diabetes in adults with 3+ ACEs (compared with those with none). With most adult-onset diabetes being type 2, the majority of participants with diabetes in both studies are likely to have had this type of diabetes.

Diabetes medication reimbursements

The only ACE study providing an indication of risk of type 1 diabetes was from Finland.¹² It linked self-reported data on ACEs and diabetes to official data on diabetes medication reimbursements, categorised as:

- insulin medication only (indicative of type 1)
- oral medication only (indicative of type 2)
- insulin and oral medication (indicative of type 2)
- self-reported diabetes but no medication (indicative of type 2 or misdiagnosis)

Compared with adults with o-1 ACEs, those with 2-6 ACEs had an increased risk^e of being in the combined insulin and oral medication group; suggested as potentially reflecting hard-to-manage type 2 diabetes. No association was found between ACEs and insulin medication only.

b Analyses in all studies accounted for age, gender, deprivation and ethnicity

c Controlling for age, gender and race

d Controlling for country, age and gender; inclusion of education level had no impact on results

e Controlling for age, sex, depression, body mass index and alcohol use

Unspecified diabetes

Most of the remaining 16 studies had asked adult participants a question such as Have you ever been diagnosed with diabetes? while some had used objective measures, such as fasting plasma glucose levels. All but four had been undertaken in the USA, where the distribution of diabetes is similar to that in the UK (around 90% of adults with diabetes have type 213). Most found an increased risk of diabetes associated with ACEs.f For example, the US ACE study found an increased risk of diabetes in individuals with 4+ ACEs (compared to those with no ACEs), but no association in lower ACE categories.¹⁴ A general population study using data from the US Behavioral Risk Factor Surveillance System (BRFSS) found a greater risk of diabetes at any level of ACEs,15 while a different study using BRFSS data found that relationships between diabetes and ACEs were stronger in younger adults (aged <40 years).16 Elsewhere, a study of older adults in Ireland found no association between diabetes and having 2+ ACEs (the highest ACE level analysed).¹⁷ However, associations have been found between diabetes and ACEs in general population studies in Germany,18 Saudi Arabia¹⁹ and (when combined with living in a disadvantaged neighbourhood in adulthood) Finland.20

Individual ACE types and risk of diabetes

Various studies were identified that had measured relationships between specific ACE types and diabetes. As with studies on cumulative ACEs, these predominantly focused on unspecified or type 2 diabetes and on child maltreatment. A meta-analysis of such studies estimated that risks of type 2 diabetes were 1.3 times higher in adults that had suffered childhood physical abuse, 1.4 times higher in those that had suffered childhood sexual abuse, and 1.9 times higher in those that had suffered neglect.21 Across the studies identified in our searches, several reported no independent associations between diabetes and parental substance use, death or mental illness.11,15,22,23 Mixed findings were reported for relationships between diabetes and emotional abuse, domestic violence, parental separation or criminal behaviour in the family.11,15,18,22,24

Using the combined UK ACE data and a separate model for each individual ACE type, we found type 2 diabetes to be associated with physical abuse, verbal abuse and sexual abuse, domestic violence, and household mental illness and alcohol abuse, but not parental separation, household drug abuse or incarceration of a family member. However, in a model including all nine ACE types, independent relationships were only found with physical abuse and domestic violence (see Table 1).

Table 1: Hazard ratios for type 2 diabetes associated with individual ACEs in UK ACE studies*

	Models for individual ACEs	Model for all ACEs
ACE	Hazard ratio	Hazard ratio
Physical abuse	1.5	1.3
Verbal abuse	1.4	ns
Sexual abuse	1.4	ns
Domestic violence#	1.6	1.4
Mental illness#	1.4	ns
Alcohol abuse#	1.4	ns

*Combined data from Ashton et al, 2016³; Bellis et al, 2013, 2015⁶; and Ford et al, 2016.⁷ Total sample 15,285 aged 18-69 years. Analysis controlled for study, gender, ethnicity and deprivation quintile. #In household members. ns, not significant. No significant associations were found with parental separation, household drug abuse or incarceration of a family member.

Type 1 diabetes and early life stress

Further searches identified a body of research examining the impacts of early life stress on risks of type 1 diabetes. Whilst these studies had not used the ACE framework, the types of stressors they measured included ACEs such as parental violence and separation. Various studies found that children with type 1 diabetes had suffered more early life stress in the period prior to diagnosis than non-diabetic control children.^{25,26} However, early reviews concluded that, as most studies were retrospective and small scale, there was a lack of robust evidence and a need for more refined study methodologies.^{25,27}

More recently, several large prospective studies have increased support for the role of early childhood stress in type 1 diabetes development.²⁸ For example, a study following over 10,000 babies in Sweden found that those who were exposed to any of a range of serious life events (e.g. death of a relative, parental divorce, family conflict) had around a threefold increased risk^g of later diagnosis of type 1 diabetes.²⁹ Another large prospective study in Sweden found that severe life events in a child's first two years of life were associated with a 1.7 times increased risk of later diagnosis of type 1 diabetes.³⁰

f Studies typically controlled for at least some socio-demographic variables with several also incorporating health status variables into their models. See individual studies for details.

g Controlling for age, heredity for type 1 and type 2 diabetes, size for gestational age, parental education and parental employment prior to child's

Do ACEs contribute to type 1 diabetes?

Although the precise causes of type 1 diabetes remain unknown, there is consensus that both genetic and environmental factors play a role.31 Childhood stress - such as that imposed by ACEs - has long been proposed as a potential risk factor, yet robust evidence has been lacking. With the prevalence of type 1 diabetes increasing globally, there is renewed interest in the role of stress in the development of type 1 diabetes. The current ACE literature offers little evidence to either support or refute this role. Most ACE studies use retrospective surveys with adults to identify relationships between ACEs and disease. This approach is not well suited to the exploration of links with type 1 diabetes, which typically develops in childhood and represents only a small proportion of adult diabetes. Only one ACE study identified in our searches provided an indication of risk of type 1 diabetes and this showed no relationship between ACEs and the diabetes medication pattern representative of type 1.12

Beyond the ACE literature however, there is a body of work exploring relationships between early life stressors - including common ACEs - and later development of type 1 diabetes. This tends to show that children with type 1 diabetes have suffered more serious life events than non-diabetic children and that exposure to early life stress may increase risks of later diagnosis of type 1 diabetes. 25,28 The recent advent of large prospective studies is strengthening support for these links, with one study concluding that the increased risk of type 1 diabetes associated with serious life events was equivalent to those for other factors such as birthweight, enterovirus infection and infant nutrition; although heredity remained the most important factor predicting type 1 diabetes.29 However, there remains a clear need for more research to explore the potential links between ACEs and type 1 diabetes.

While the potential pathways linking early life stress to the development of type 1 diabetes remain unclear, toxic stress can affect children's neurological and physiological development in ways conducive to increased risk of type 1 diabetes. While a detailed discussion of these pathways is beyond the scope of this document, proposed mechanisms include alterations in the hypothalamic-pituitary-adrenal (HPA) axis, impacts on the immune system and the development of insulin resistance.²⁸ In brief, the body reacts to stress by releasing hormones that trigger

physiological responses such as increased blood pressure, muscle tension and blood sugar levels - giving the body a surge of energy to help it respond to danger (i.e. fight or flight). Frequent or prolonged activation of the stress response system in childhood can lead to dysregulation in the HPA axis,³²⁻³³ which controls reactions to stress and regulates other processes including the immune system, digestion, energy use and emotions. It can lead to excess production of hormones including glucocorticoids (e.g. cortisol), which contribute to insulin resistance, as well as increased pro-inflammatory markers and immune system suppression, which can increase vulnerability to disease.32,33 These types of biological mechanisms provide plausible pathways through which ACEs could trigger islet autoimmunity and diabetes type 1.

There are several other mechanisms linking ACEs and type 1 diabetes that should be considered. Children with type 1 diabetes who suffer ACEs can be at greater risk of poor outcomes due to reduced caregiver ability to manage their condition (e.g. through mental illness³4). The wider impact of ACEs may also affect individuals' ability to self-manage diabetes and increase their risks of poor outcomes (e.g. through health-harming, mental illness and greater vulnerability to disease). Thus, ACEs have been associated with increased risks of suicide attempt and cardiovascular disease in adults with type 1 diabetes.³536

Children with diabetes may also be at increased risk of ACEs. Having a child diagnosed with type 1 diabetes can be highly distressing for parents and may impact on their mental health. A review found that one in five parents of children with type 1 diabetes reported psychological distress (e.g. anxiety, depression, post-traumatic stress disorder; measured 1-4 years following diagnoses).³⁷ The stress of managing type 1 diabetes can also cause family conflict, including parent-child conflict – particularly in adolescence.³⁸ Evidence also shows that children with disabilities are at increased risk of abuse,³⁹ and this may extend to those with diabetes. A US study found that type 1 diabetes was the most common condition among paediatric patients reported to protective services for medical neglect.⁴⁰

Do ACEs contribute to type 2 diabetes?

Available evidence from the ACE literature suggests that individuals who suffer ACEs can be at increased risk of type 2 diabetes. Although only a small number of ACE studies have specifically measured type 2 diabetes, most of these report associations with ACEs. The majority of ACE studies use broader measures of diabetes without specifying type. However, as most adults with diabetes have type 2, it is likely that most participants with diabetes in these studies have type 2. Again, these studies typically find associations with ACEs. While most ACE studies control for socio-demographic confounding in their analyses, the factors taken into account can vary widely and this may influence findings. Few ACE studies control for other childhood factors that may increase risk of type 2 diabetes, while several control for adult health outcomes that are also strongly related to ACEs (e.g. alcohol use, mental illness) and this may mask the extent of relationships between ACEs and diabetes. Thus, despite the general agreement in findings, there remains a need for more research to clarify pathways between ACEs and type 2 diabetes.

Systematic reviews^{41,42} suggest that ACEs can impact on risks for type 2 diabetes both directly via their biological effects, and indirectly through their effects on mental health and health-harming behaviours. Thus, along with impacts on the HPA axis, insulin resistance and the immune system (see previous section), childhood trauma can have harmful impacts on neurological, social and emotional development. Individuals that suffer ACEs can have lower levels of self-esteem, trust, hope and self-efficacy and are at substantially increased risk of low mental wellbeing and mental illness, including anxiety, depression, eating disorders and suicide ideation, as well as post-traumatic stress disorder.1,32,43 In turn, they are at increased risk of adopting health-harming behaviours such as smoking, heavy alcohol consumption, poor diet and physical inactivity. All of these lifestyle behaviours can increase the risk of type 2 diabetes development.

Globally, the increasing prevalence of type 2 diabetes is widely acknowledged to be driven by increasing levels of obesity, sedentary lifestyles and unhealthy diets.⁴⁴ Systematic reviews have found increased risks of being overweight and obese associated with having multiple ACEs,¹ and with various forms of child maltreatment, including emotional abuse, physical abuse, physical neglect and sexual abuse.⁴⁵ In fact, the global ACE research framework emerged from work in a US obesity

clinic which found a history of childhood sexual abuse in more than half of its patients, and identified overeating to be a mechanism for coping with childhood trauma.⁴⁶

Research has identified both obesity and depression to be key pathways linking sexual abuse to adult diabetes.⁴⁷ Equally, a UK study identified depressive symptoms and cardiometabolic dysregulations as pathways via which cumulative ACEs were linked to the development of diabetes in adulthood.¹⁰ Cardio-metabolic dysregulations include markers such as central obesity, high blood pressure, high blood sugar levels, high triglyceride levels and abnormal cholesterol levels. The clustering of such markers is termed metabolic syndrome, and individuals with metabolic syndrome have three to five times greater risk of developing diabetes.⁴⁸ ACEs have been associated with a clustering of metabolic risk markers and metabolic syndrome.^{49,50}

The combined effects of ACEs in embedding biological vulnerability to disease and promoting harmful lifestyle behaviours present a strong case for increased risk of type 2 diabetes among individuals that have suffered ACEs. They also mean that individuals with type 2 diabetes that have suffered ACEs can be vulnerable to poorer outcomes. Such individuals may have less self-efficacy in managing their condition and greater difficulty in making positive lifestyle changes, such as losing weight, increasing physical activity, reducing alcohol consumption and stopping smoking. A US study found that adults with smoking-exacerbated diseases (including diabetes, type unspecified) were more likely to continue smoking if they had ACEs.⁵¹

Accordingly, ACEs have been associated with poorer physical and mental health in adults with type 2 diabetes, whereas social connectedness and diabetes-related support have been found to moderate these effects.⁵² While research exploring the impacts of ACEs on outcomes for individuals with type 2 diabetes is still in its infancy, there is a wealth of evidence showing that those with type 2 diabetes and poor mental health suffer poorer quality of life and worse outcomes than those with better mental health, including lower treatment compliance, increased risk behaviours such as smoking, poorer glycaemic control, and increased risks of cardiovascular disease and mortality.^{53,54}

Summary

Whilst there is a relatively consistent body of evidence linking ACEs to type 2 diabetes, evidence linking ACEs to type 1 diabetes remains more limited. Although the ACE framework is suited to measuring relationships between ACEs and type 2 diabetes, the identification of such relationships with type 1 diabetes requires more refined, prospective studies. Recently, such studies have started to emerge, exposing associations between experiencing some types of serious life events and type 1 diabetes. Moreover, increasing evidence on the biological impacts of ACEs shows plausible pathways through which childhood trauma can affect risks of both types of diabetes. Equally, individuals with either type of diabetes that have suffered ACEs can be at greater risk of poor outcomes, raising issues for the consideration of ACEs in their management. An understanding of the childhood history of patients with diabetes may support the development of appropriate care pathways to facilitate management and improve outcomes for those affected by either type of diabetes.

Acknowledgements

We are very grateful to Joshua James (Diabetes UK Cymru), Professor Rhys Williams (Swansea University), Dr Julia Townson (Cardiff University) and Dr Justin Warner (Cardiff & Vale University Health Board) for their constructive comments on the initial draft of this review.

References

- Hughes K, Bellis MA, Hardcastle KA, et al. The impact of multiple adverse childhood experiences on health: a systematic review and meta-analysis. Lancet Public Health 2017; 2: e356-66.
- Bellis MA, Ashton K, Hughes K, et al. Adverse childhood experiences and their impact on health-harming behaviours in the Welsh population. Cardiff: Public Health Wales, 2015.
- Ashton K, Bellis MA, Davies AR, et al. Adverse childhood experiences and their association with chronic disease and health service use in the Welsh adult population. Cardiff: Public Health Wales, 2016.
- Hughes K, Ford K, Davies AR, et al. Sources of resilience and their moderating relationships with harms from adverse childhood experiences: mental illness. Wrexham: Public Health Wales, 2018.
- Diabetes UK. Diabetes in Wales. https://www.diabetes.org.uk/ in_your_area/wales/diabetes-in-wales. Accessed 24/6/2019.
- Bellis MA, Hughes K, Leckenby N, et al. Measuring mortality and the burden of adult disease associated with adverse childhood experiences in England: a national survey. J Public Health 2015; 37: 445-454.
- Ford K, Butler N, Hughes K et al. Adverse Childhood Experiences (ACEs) in Hertfordshire, Luton and Northamptonshire. Liverpool: Centre for Public Health, 2016.
- Bellis MA, Lowey H, Leckenby N, et al. Adverse childhood experiences: retrospective study to determine their impact on adult health behaviours and health outcomes in a UK population. J Public Health 2013; 36: 81-91.
- Lynch L, Waite R, Davey MP. Adverse childhood experiences and diabetes in adulthood: support for a collaborative approach to primary care. Contemp Fam Ther 2013; 35: 639-55.
- Deschênes SS, Graham E, Kivimaki M, et al. Adverse childhood experiences and the risk of diabetes: examining the roles of depressive symptoms and cardiometabolic dysregulations in the Whitehall II Cohort Study. Diabetes Care 2018; 41: 2120-6.

- Scott KM, Von Korff M, Angermeyer MC, et al. The association of childhood adversities and early onset mental disorders with adult onset chronic physical conditions. Arch Gen Psychiatry 2011; 68: 838-44.
- Pisto L, Vadén A, Sillanmai L, Mattila K. Childhood adversities are associated with diabetes management in Working Age in Finland. Int J Fam Med 2014; 2014: 864572.
- Centers for Disease Control and Prevention. Diabetes. https://www.cdc.gov/diabetes/basics/diabetes.html. Accessed 24/6/2019.
- Felitti VJ, Anda RF, Nordenberg D, et al. Relationship of childhood abuse and household dysfunction to many of the leading causes of death in adults. The Adverse Childhood Experiences (ACE) Study. Am J Prev Med 1998; 14: 245-58.
- Campbell JA, Walker RJ, Egede LE. Associations between adverse childhood experiences, high-risk behaviors, and morbidity in adulthood. Am J Prev Med 2016; 50: 344-52.
- Kreatsoulas C, Fleegler EW, Kubzansky LD, et al. Young adults and adverse childhood events: a potent measure of cardiovascular risk. Am J Med 2019; 132: 605-13.
- McCrory C, Dooley C, Layte R, et al. The lasting legacy of childhood adversity for disease risk in later life. Health Psychol 2015; 34: 687-96.
- Clemens V, Huber-Lang M, Plener PL, et al. Association of child maltreatment subtypes and long-term physical health in a German representative sample. Eur J Psychtraumatol 2018; 9: 1510278.
- Almuneef M, ElChoueiry N, Saleheen HN, et al. Gender-based disparities in the impact of adverse childhood experiences on adult health: findings from a national study in the Kingdom of Saudi Arabia. Int J Equity Health 2017; 16: 90.
- Halonen JI, Stenholm S, Pentti J, et al. Childhood psychosocial adversity and adult neighborhood disadvantage as predictors of cardiovascular disease: a cohort study. Circulation 2015; 132: 371-9.

- 21. Huang H, Yan P, Shan Z, et al. Adverse childhood experiences and risk of type 2 diabetes: a systematic review and meta-analysis. Metabolism 2015; 64: 1408-18.
- Kuhlman KR, Robles TF, Bower JE, et al. Screening for childhood adversity: the what and when of identifying individuals at risk for lifespan health disparities. J Behav Med 2018; 41: 516-27.
- Friedman EM, Montez JK, Sheehan CM, et al. Childhood adversities and adult cardiometabolic health: does the quantity, timing, and type of adversity matter? J Aging Health 2015; 27: 1311-38.
- 24. Monnat SM, Chandler RF. Long term physical health consequences of adverse childhood experiences. Sociol Q 2015; 56: 723-52.
- Sepa A, Ludvigsson J. Psychological stress and the risk of diabetesrelated autoimmunity: a review article. Neuroimmunomodulation 2006; 13: 301-308.
- Sipetic SB, Vlajinac HD, Kocev NI, et al. The Belgrade childhood diabetes study: a multivariate analysis of risk determinants for diabetes. Eur J Pub Health 2005; 15: 117-22.
- Cosgrove M. Do stressful life events cause type 1 diabetes? Occup Med 2004; 54: 250-4.
- Sharif K, Watad A, Coplan L, et al. Psychological stress and type 1 diabetes mellitus: what is the link? Expert Rev Clin Immunol 2018; 14: 1081-1088.
- Nygren M, Carstensen J, Koch F, et al. Experience of a serious life event increases the risk for childhood type 1 diabetes: the ABIS population-based prospective cohort study. Diabetologia 2015; 58: 1188-97.
- Lundgren M, Elstrom K, Larsson HE. Influence of early-life parental severe life events on the risk of type 1 diabetes in children: the DiPiS study. Acta Diabetologica 2018; 55: 797-804.
- Rewers M, Ludvigsson J. Environmental risk factors for type 1 diabetes. Lancet 2016; 387: 2340-8.
- Berens AE, Jensen SKG, Nelson CA. Biological embedding of childhood adversity: from physiological mechanisms to clinical implications. BMC Medicine 2017; 15: 135.
- Herzog J, Schmahl C. Adverse childhood experiences and the consequences on neurobiological, psychosocial, and somatic conditions across the lifespan. Front Psychiatry 2018; 9: 420.
- Mackey E, Struemph K, Chen R, et al. Maternal depressive symptoms and disease care status in youth with type 1 diabetes. Health Psychol 2014; 33: 783-91.
- Roy A, Roy M, Janal M. Suicide attempts and ideation in African-American type 1 diabetic patients. Psychiatry Res 2010; 179: 53-56.
- Roy A, Janal MN, Roy M. Childhood trauma and prevalence of cardiovascular disease in patients with type 1 diabetes. Psychosom Med 2010; 72: 833-838.
- Whittemore R, Jaser S, Chao A, et al. Psychological experience of parents of children with type 1 diabetes: a systematic mixed-studies review. Diabetes Educ 2012; 38: 562-579.
- Jaser SS. Psychological problems in adolescents with diabetes.
 Adolesc Med State Art Rev 2010; 21: 138-xi.

- Jones L, Bellis MA, Wood S, et al. Prevalence and risk of violence against children with disabilities: a systematic review and metaanalysis of observational studies. Lancet 2012; 380 (9845): 899-907.
- Fortin K, Kwon S, Pierce MC. Characteristics of children reported to child protective services for medical neglect. Hosp Pediatr 2016; 6: 204-10.
- Huang H, Yan P, Shan Z, et al. Adverse childhood experiences and risk of type 2 diabetes: a systematic review and meta-analysis. Metabolism 2015; 64: 1408-18.
- 42. Basu A, McLaughlin KA, Misra S, et al. Childhood maltreatment and health impact: the examples of cardiovascular disease and type 2 diabetes mellitus in adults. Clin Psychol 2017; 24: 125-39.
- 43. Caslini M, Bartoli F, Crocamo C, et al. Disentangling the association between child abuse and eating disorders: a systematic review and meta-analysis. Pyschosom Med 2016; 78: 79-90.
- Zheng Y, Ley SH, Hu FB. Global aetiology and epidemiology of type 2 diabetes mellitus and its complications. Nat Rev Endocrinol 2018; 14: 88-98.
- 45. Danese A, Tan M. Childhood maltreatment and obesity: a systematic review and meta-analysis. Mol Psychiatry 2014; 19: 544-554.
- 46. Felitti VJ. Origins of the ACE study. Am J Prev Med 2019; 56: 787-9.
- Campbell JA, Farmer GC, Nguyen-Rodriguez S, et al. Using path analysis to examine the relationship between sexual abuse in childhood and diabetes in adulthood in a sample of US adults. Prev Med 2018; 108: 1-7.
- 48. Ford ES, Li C, Sattar N. Metabolic syndrome and incident diabetes: current state of evidence. Diabetes Care 2008; 31: 1898-904.
- 49. Danese A, Moffitt TE, Harrington H, et al. Adverse childhood experiences and adult risk factors for age-related disease: depression, inflammation and clustering of metabolic risk markers. Arch Pediatr Adolesc Med 2009; 163: 1135-43.
- Lee C, Tsenkova V, Carr D. Childhood trauma and metabolic syndrome in men and women. Soc Sci Med 2014; 105: 122-30.
- Crouch E, Radcliff E, Strompolis M, et al. Examining the association between adverse childhood experiences and smoking-exacerbated illnesses. Public Health 2018; 157: 62-8.
- Brockie TN, Elm JHL, Walles ML. Examining protective and buffering associations between sociocultural factors and adverse childhood experiences among American Indian adults with type 2 diabetes: a quantitative, community-based participatory research approach. BMJ Open 2018; 8: e022265.
- Naicker K, Johnson JA, Skogen JC, et al. Type 2 diabetes and comorbid symptoms of depression and anxiety: longitudinal associations with mortality risk. Diabetes Care 2017; 40: 352-8.
- 54. Schram MT, Baan CA, Pouwer F. Depression and quality of life in patients with diabetes: a systematic review from the European Depression in Diabetes (EDID) Research Consortium. Curr Diabetes Rev 2009; 5: 112-9.

Adverse Childhood Experiences (ACEs) and Diabetes

A brief review

Authors: Karen Hughes, Kat Ford and Mark A Bellis



Public Health Collaborating Unit School of Health Sciences, Bangor University Wrexham Technology Park, Wrexham LL13 7YP



@BangorUni





Policy and International Health, WHO Collaborating Centre on Investment for Health and Well-being, Public Health Wales Clwydian House, Wrexham Technology Park, Wrexham LL13 7YP



@PublicHealthW

ISBN 978-1-78986-154-68

- © 2020 Public Health Wales NHS Trust. Material contained in this document may be reproduced under the terms of the Open Government Licence (OGL) www.nationalarchives.gov.uk/doc/open-government-licence/version/3/ provided it is done so accurately and is not used in a misleading context.
- © 2020 Bangor University. Material contained in this document may be reproduced under the terms of the Open Government Licence (OGL) www.nationalarchives.gov.uk/doc/open-government-licence/version/3/ provided it is done so accurately and is not used in a misleading context.

Acknowledgement to Public Health Wales NHS Trust and Bangor University to be stated. Copyright in the arrangement, design and layout belongs to Public Health Wales NHS Trust and Bangor University.